

# Heavy Duty

**Options & Features** 

# **Electrical and Lighting Options**



#### **MMO System**

Standard on 7035, 9055 and 1135-1075 Rotators Optional – 4024, 5130, 5230, V-70 and V-100, 1130





Three Solid-State mVECS for wiring junctions, Located in driver's side forward toolbox or on the turret for a Rotator.

Also new R260 remote receiver in same location, no external antenna

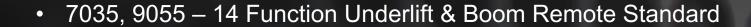




Two multi-function backlit touch-screen displays (1 in the cab, 1 at the rear controls)

#### Wireless Remote System

4024, 5130 & 5230 – 8 Function Underlift Remote Standard
 Optional 14 Function Available



All Rotators – 8 Function Underlift Remote Standard

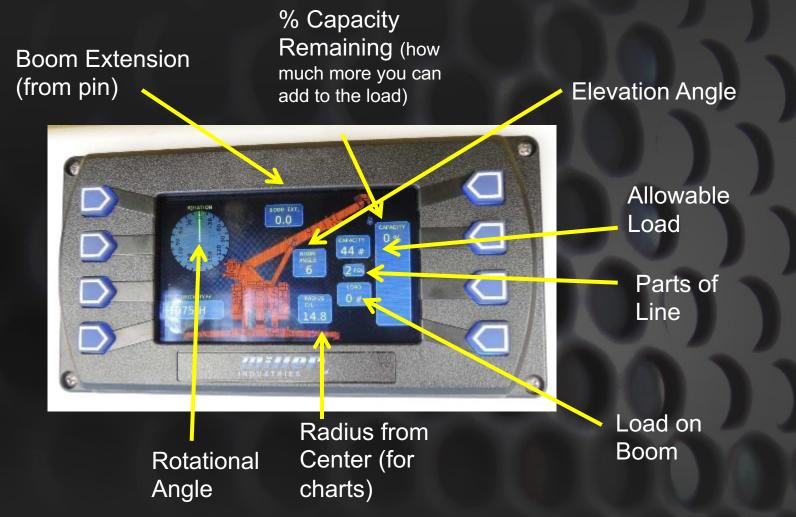




• 3212 – Option to upgrade to the 12 Function Boom and Underlift Remote (Standard with Passenger Side Wired Lanyard Underlift Remote)



#### **MMGO System (Rotators)**



2 touch screens are standard with an MMO and MMGO system. But only the rear display shows load information with the optional MMGO system.

#### Raptor Remote



TD3200 Remote



TD3100 Remote

Optional on all rotators 1135-1075 Standard on 1150R and M100 Includes Load Sensing Information

#### **Century MMO & Remote Availability**

Description	3212	4024/5130/5230	7035/9055	7035XP/ 9055XP	1130/1140/1150/ 1075S
8 fxn wireless remote only	x	124004514	x	x	124004514
8 fxn remote and MMO power dist	x	124004537	x	X	124004510
14 fxn wireless remote only (12 fxn on 3212)	124004618	124004584	124004584	×	x
14 fxn remote and MMO power dist	x	124004511	124004511	x	х
XP MMO Power dist. and remotes	x	X	x	124004512	X
XP Omit Power Dist (incl remotes)	x	x	x	124004600	x
8 fxn remote and MMGO power dist	X	x	X	X	124004591

Red=Standard



#### **Air PTO Override**

124002680 (Sgl-Acting) 4024-9055, XP

124002681 (Dbl-Acting) All Rotators

**Double Acting** 



Left – Single Action – also shows the yellow knob for the pusher axle air pressure adjustment. Allows for manual PTO engagement if there is an electrical failure.



Air Electric PTO: 129003010 Hot Shift PTO: 129003011



#### Flasher Control Power Unit

124004140 - All Models





Video

Five wire hookup-Requires LED lights-10A maximum Flashes all marker lights on the wrecker body



#### **Round LED Underlift Lamps**

124004448 (pair) All Models - includes bracket




### **Swivel Lamps**

124004644 (pair) - All Models



#### **LED Side Light**

124004629 (pair)



Also functions as marker light & flasher light when used with Flasher Control Power Unit



# **LED Under Body Strip Light Kit**

124004649 (set of 6)







#### **LED Flashing Warning Door Light Kit**

124004627





#### **Lumetic Boom Scene Light**

124004628





1150 Scene Lamp Mount Kit -124004709 1075 Scene Lamp Mount Kit - 124004710

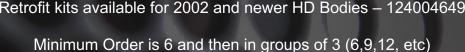


#### White LED Toolbox Strip Lights

Now standard on all units V30/3212 and larger












#### Whelen LED Micro-Edge Pod

124002708 - without brackets (pair)

124002812 – with brackets (pair)

Offered with and without brackets







For Rotator top-beam front outrigger, use 124002812-includes bracket





Whelen 72" 16-Head LED Lightbar

124002710 - 4 Corner Amber, Halogen Work Lights, Brake-Turn-Tail



Whelen 60" 8-Head LED Lightbar

174001984 - 4 Corner Amber, Halogen Work Lights, Brake-Turn-Tail



Whelen 60" 4-Head LED Lightbar


124002711 - 4 Corner Amber, Halogen Work Lights, Brake-Turn-Tail

#### M6 Clear Lens Amber LED



#### **Additional Lighting Options**

LED Flex Lamp Kit 124004452 (pair)





LED Dominator Lamp Kit 124004449 (pair)





# Pylons

#### **Optional Aluminum Tubular Pylons**

3212 - 33" - 124002677





CX2 body - 42" - 124004117







#### **Optional Aluminum Tubular Pylons**

38" - 124003003

Shown with 2 pairs 124004444 (M6)





51" - 124003005





Fold Down Light Bracket - 124002704



# **Optional Aluminum Tubular Pylons**

43" – 124004475





For use with Peterbilt & Kenworth Extended Day Cabs

38" – "Double Stack" 124004254



Allows for two light bars



Kenworth



Peterbilt

#### **Vulcan HD Pylons**

37" - 124002740




47" - 124003001





#### **Optional Aluminum 3" Pylon Spacer**

124002678





#### Rotator Aluminum Tubular Pylon

Standard on Rotators 2016 124004150 (no swivel required) 1130/1140 Fixed 145002813 (includes collector ring) 1150-1075





Can be painted if desired



# Stainless and Dress-Up Options Saddle Tunnel and Tool Boxes



#### Tailboard Dress Up Kits

Refer to MQQ2.0 for Part Numbers and Pricing



#### **Stainless Cylinder Wrap Kit**

124004576 - 9055/1140 124004677 - 1150/1075







#### 1 1/4" Handrail Kit

124002512



#### **PolyBilt Body Option**

Tandem CBs - 156, 180, 204 or 228 Tri-Axle CBs - 180, 204 or 228

Body Shown with Optional Lighting







#### **Century Crossover Tunnel**

124004446



Crossover Boxes are available on the following bodies.

4024 – 156" CA and Larger


5130 - 182"CA / 156" CB and Larger

5230 - 156" CB and Larger

7035 – 180" CB and Larger

9055 - 180" CB and Larger







#### 3212 Stainless Kit

CX2 - 120" and/or 138" CA

124002613

Standard Body

124002612












#### **Stainless Kits**



2-Door - 124002611

Tunnel Box Stainless Shown is Sold Separately





4-Door - 124002614



3-Door - 124002613



Rotator - 124002610

Rotator Kit will Fit both Standard and H-Beam





24" Tunnel 124004384 (4024 and larger) 614-070800 (3212) Stainless Kit 124004403



30" Tunnel Box 124004386 Stainless Kit 124004402



36" Tunnel Box 124004387 (4024 and larger) 6114-071800 (3212 & 600R) Stainless Kit 124004256



48" Tunnel Box (Door) 124004389 (4024 and larger) Stainless Kit 124002633



124004538 (3212 or 600R) Stainless Kit 124002633



#### **Toolbox Options**

#### Polished Rails



The Rails are polished from the front to the rear, stopping at the top taillight.

Not Available on PolyBilt Body

Stainless Fenderettes (each) 124004593



(3 Shown)





# **Kenworth RH Dummy Stack**

4024-1075





# Forks & Attachments

#### Fork Kit

Standard on:

4024, 5130, 5230, 7035, 9055, 1130, 1140, 1150, 1150R, 1075S



#### **Additional Lift Forks & Attachments**

Spring Lift Adapter 124001389 (pr)



Standard on: 4024, 5130, 5230, 7035, 9055, 1130, 1140, 1150, 1150R, 1075S

Fork Reducer 124002430 (pr)





Optional on All Models



#### **Additional Lift Forks & Attachments**

6 3/4 Curved Fork 124004513



King Pin Tow Plate Recovery Loop 9401902




Volvo Fork 124002615





#### **Short Axle Fork Kit**

Standard on all units 3212 and larger- 124004454





# **Bus Lift Eye Attachment**

124002634 (pr) Optional on All Models








# **U-Bolt Adapter**

124002632 (pair) Optional on All Models











#### **Additional Crossbar Attachments**

Offset Fork Holder (pr)



Standard on 5130 and Larger Units 5" Crossbar – 124001718

Standard on 4024 4" Crossbar - 124002515

Standard on 3212 3212 Crossbar - 124002516

Riser Bracket (pr)



Standard on ALL Rotators Optional on all other Models

4" Crossbar - 124001724

5" Crossbar – 124001514

3212 Crossbar - 124004078

Hook End Cap (pr)



Standard on 5130 and Larger Units 5" Crossbar – 124001420

Standard on 4024 4" Crossbar - 124002048

Standard on 3212 3212 Crossbar - 124002517

#### Offset Fork Holder Extension

124002230 (pr)





#### **Chain Hook Adapters**

124002229 (lh/rh pr)





Optional on All Models,
Suggested 5130 and Larger Only



# Pintle Hook, Tow Ball, & 5<sup>th</sup> Wheel Attachment for 3212

124002645







#### Pintle Hook Kit

124002211 Optional for 4024 and Larger Units







#### King Pin Attachment Kit

124001948







Requires 124002211 Pintle Hook Kit Optional for 4024 and Larger Units

#### 5<sup>th</sup> Wheel Adapter Kit

124001833





Requires 124002211 Pintle Hook Kit
Optional for 4024 and Larger Units
For Empty Trailers Only-24K Capacity

#### **Additional Attachments**

Tow Ball Adapter 124002431



Shown with Optional Convert-a-Ball Shank



Requires 124002211 Pintle Hook Kit

Converter Ball 174017093




Includes Adapter Shank Shown on the Tow Ball Adapter






#### **Euro Bus Lift**

124002467 Optional on 5130 and Larger units, 5"x5" crossbar











#### **Bus Lift**

124001914 - 5x5 Crossbar (5130 and Larger) 124002033 - 4x4 Crossbar (4024)











#### **XHD Tire Lift**

Optional for 35 Ton Units and SDU-4 Underlifts New Unit - 124002808



Field Retrofits

124002853 – Century - Includes XHD 5x5 Crossbar 124004081 – Vulcan – Includes XHD 5x5 Crossbar

For units already having a 5x5 Fabricated Crossbar 123002808 – Century and Vulcan



#### **Bus Lift Storage System**

124002587 For 5x5 Crossbar Optional on 5130 and Larger Units Does not fit Rotator Boxes








#### **External Bus Lift Storage System**

124004380 For 5" x 5" Crossbar Optional on 5130 and Larger Units







# 6,000 lb. L-Arm System

124001738 For 5x5 Crossbar Optional on 5130 and Larger Units









124002416 for a 4x4 crossbar in a 4024



#### **Rear Outrigger Options**

Grater Blade Attachment (pr)

124002401



D-Ring Kit (pr, 12x15 Spades)

124002537



Rear Spade Extension (each)


124002618





# **Ground Penetrating Plate**

124004091









Fits Rotator, Integrated, and XP units Sold each, includes a pin



# Accessories



#### **Wide Load Bars**

36" Wireless LED

124004494



Includes 7 Way Plug-in Transmitter

36" Wired LED

174019036



Requires Light Cord (60') – Part Number 174019036




### Safety Chain Roller Kit

Integrated Version - 124004450 - Optional All Models Rotator Version - 124004473- (N/A with Dual H-Beam)







#### **Chain Rack Carousal**

124004658




Available for 9055 (3-Stage), 1130, 1140, 1150, 1150R, 1150RXP, and 1075S Requires 36", 36" Tandem Steer, or 48" Tunnel Box

#### **Dual Reverse Camera**

124004442 - Optional on All Units

Includes the color screen inside the cab.



**Rotator Placement** 





Century Integrated Placement

# **Tailboard Remote**

124001979 - Optional on All Units



Rocker switch style replaces push-button style



# Lighted Controls – Integrated Units

124002796- Factory Install or Field Retrofit





#### **Optional Color Control Handle Kit**

124004470- Factory Install or Field Retrofit



Includes enough colored handles to do both sides of a large unit from 4024 through a 6-winch Rotator



# Shackles, Straps, Chains, Snatch Blocks and Related Items




#### Alloy Screw-Pin Shackle Kit

124004083 - The shackle kit was made to fit with the Endless Loop Strap Kit (124002697, Sold Separately)

#### Kit Includes:

- 2 ea) 1 1/4" Alloy Master Links 18 Ton
- 2 ea) 1" Alloy Screw-Pin Shackles 8 1/2 Ton
- 6 ea) 1 1/4" Alloy Screw-Pin Shackles 12 Ton
- 2 ea) 1 1/2" Alloy Screw-Pin Shackles 17 Ton All Made in USA





#### **Endless Loop Strap Kit**

124002697



COLOR CODE	CAPACITIES IN POUNDS			MINIMUM LENGTH	INCLUDES TWO EACH
	VERTICAL	CHOKER	BASKET	LENGTH	TWO EACH
YELLOW	8400	6720	16800	3 FT	4 FT, 6FT
RED	13200	10560	26400	3 FT	8 FT, 12FT
BLUE	21200	17000	42400	6 FT	12 FT, 16 FT

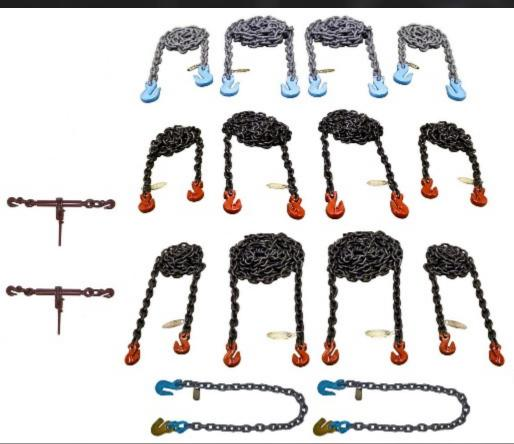


Optional on all models

(124004521 is the same kit but without the blue straps, for 3212)

#### **Chain Kit**

124004661



#### Miller G80 & G100 Chain Kit

- (2) Grade 80 / 5/16" x 10' Chains with Cradle Grab Hooks WLL: 5,000 lbs.
- (2) Grade 80 / 5/16" x 20' Chains with Cradle Grab Hooks WLL: 5,000 lbs.
- (2) Grade 80 / 3/8" x 10' Chains with Cradle Grab Hooks WLL: 7,100 lbs.
- (2) Grade 80 / 3/8" x 20' Chains with Cradle Grab Hooks WLL: 7.100 lbs.
- (2) Grade 100 / 1/2" x 10' Chains with Non-Cradle Grab Hooks WLL: 15,000 lbs.
- (2) Grade 100 / 1/2" x 20' Chains with Non-Cradle Grab Hooks WLL: 15,000 lbs.
- (2) Grade 100 / 1/2" x 5' Chains with Non-Cradle Grab Hook on one end; Frame Hook on other end WLL: 15,000 lbs.
- (2) Grade 100 / 5/16" 3/8" Ratchet Binders / WLL: 8,800 lbs.

Optional on all models, suggested for 4024 and Larger Units (124002523 Medium Duty Chain Kit (GR70) for use with 3212/V30)

#### 5' Frame Rail/Trailer Chain

124004699





#### 5/8" GR100 Chain Kit

124002820



Includes two each 5/8 GR100 10' and 15' long with a grab hook on each end
Optional on all models, suggested for 1075S



# 3/8" EDOG Eliminator GR100 Chain Bridle

124004153



# 1/2" EDOG Eliminator GR100 Chain Bridle

124004588



Optional on all models, suggested for 9055 and Larger Units



#### 1/2" GR100 Foundry Hook Kit

124004156 (2 Hooks, 2 Shackles)



Optional on all models - Does not include the Blue Chain



#### **Alloy Snatch Blocks**

8 Ton - 124001058



Optional on all models
Suggested for units with 35K and smaller winches

12 Ton - 124001886



Optional on all models
Suggested for units with 50K and Larger Winches

Made in USA 4-Ton (174017214) Johnson Snatch Block is also available for 3212/V-30



#### Spreader Bar



124004417 (each)
Can be configured for 100", 105" and 110" lengths



Short Spreader Bar Tube – Allows for 58", 63" and 68" lengths 124004469 (each)





Shown with optional shackles and straps



Optional Mounting Kit - 124004426



#### End Cap Storage

124004615






# Tool Compartment Organization and Storage



#### Rigging Storage Bar

124004132 (ea)





#### Dual Snatch Block Storage Kit

124004463 (ea)



Can be used in all large boxes, snatch blocks sold separately. 2 kits shown, each kit contains 1 top and 1 bottom bracket



#### **Shackle and Accessory Hanger Kit**

124004414





Includes 5 hangers - does not include shackles



#### **Tunnel Box Attachment Storage**

124004539





Attachments and Spreader Bar Tube Storage Not Included. Works in 36" and 48" Tunnel Boxes



#### **Tunnel Box Fork Storage**

36" Tunnel Box - 124004540



48" Tunnel Box - 124004541





#### **Water Tank Kit**

124004635





#### **Telescoping Ladder**

124004656







#### **Hand Tool Boxes**



3-Drawer 50001868



7 Drawer with Removable Storage Box 50000643



#### **Tunnel Box Shelf Kit**

48" Box – 124004131 36" Box – 124002844 30" Box – 124004528





Straps, lumber, and oil dry shown not included Chains, rack, and attachments sold separately



#### **Tunnel Box Chain Rack**

48" - 124004130

36" - 145002869





#### **Additional Options**

Air and Electric Storage Kit 124004258



Optional on All Units
Includes 2 red and 2 blue coiled air lines with fittings,
coiled electric cable and storage rack.

**Boom Angle Indicator** 

124002468 – Integrated

Standard on All Rotators





#### **Extendable Rear Spades**

3212 & V 30 Manual Extension







4024, 5130 and 5230 7035 and 9055 Hydraulic Extension







#### XP Add-Ons



#### **XP Standard Pylon**

124002830



Shown with optional lightbar and lights



#### XP Aluminum Tubular Pylon


124004193





#### XP Spade (each)

124002619







#### XP & RXP Bus Lift Storage System



124002525 for XP



124004190 for RXP

Can be used with both 124001914 (Heavy Duty) and 124004079 (Extra Heavy Duty) lift systems



# SP Side Pullers

#### **Rotator Options**

#### **Rotator Standard Controls**

1130, 1140, 1075S



Allows for a maximum of 1 deck drag winch. Not available with two or more auxiliary winches. Includes manual control handles for all outriggers



#### Rotator Proportional Lighted Controls

New Units See Matrix
Includes LH Only Manual Controls-Includes Panels For Both Sides As Shown
(Also Available As A Field Retrofit Kit 124002824)



Passenger Side



# Optional Passenger Side Manual Lighted Controls Upgrade

A Proportional system is required for use with this add-on option

New Units 124002803
(For Field Retrofit Use 124002800 -Only Includes Lighted Panels For Both Sides)



This option adds manual controls to the passenger side and replaces the panels as shown on the lower right of the previous slide.



#### **Colored LED Control Lamps**



Standard on all lighted proportional control rotators.

Optional on all Integrated units.

Has colored LED lamps to identify switch functions.

Optional Colored control handles also shown



#### **Rotator Controls Matrix**

Determine which model in the red, then choose the number of drag winch(es) desired in black for that model. Continue to the right on the same line and select one of the numbers in the either of the green columns, the first number is for non-lighted controls, the second pair is for lighted/proportional controls. Based on your selection, you will need all the part numbers listed in that row in the blue boxes. To add manual/lighted controls to the passenger side, you need to add 124004484 to your proportional controls.

Model	Number of Drag Winches	Standard Controls, Non-Lighted	Proportional Controls, Lighted	25k Drag	35k Drag	50k Drag	Dual 35K Drag	50k Drag	Dual 35K Drag	Dual 15K Turret 1140	Dual 22K Turret 1060S or 1075S/1075S2
1130	0	124004211	N/A	-	-	-	-	-	-	-	-
1130	1	124004211	N/A	124004229	-	-	-	-	-	-	-
1140	0	124004208	124004482	-	-	-	-	-	-	-	-
1140	1	124004208	124004482	-	124002628	-	-	-	-	-	-
1140	2	N/A	124004482	-	-	-	-	-	-	124004201	-
1075S/1150	0	124002588	124004482	-	-	-	-	-	-	-	-
1075S/1150	1	124002588	124004482	-	124002628	-	-	-	-	-	-
1075S/1150	1	124002588	124004482	-	-	124002623	-	124004429	-	-	-
1075S/1150	2	N/A	124004482	-	-	-	124002600	-	124004415	-	-
1075S/1150	2	N/A	124004482	-	-	-	-	-	-	-	124004212-1075S
1075S/1150	3	N/A	124004482	-	124002628	-	-	-	-	-	124004212-1075S
1075S/1150	3	N/A	124004482	-	-	124002623	-	124004429	-	-	124004212-1075S
1075S/1150	4	N/A	124004482	-	-	-	124002600	-	124004415	-	124004212-1075S



#### **Dual 22K Turret Drag Winches**

124004212 - 1075S

124004214 - 1150





For customers who may want to add the dual turret winches at a later date, factory provisions can be added on a new unit, contact the factory for details.



#### 22K Side Winch Dress Up Kit





#### **Dual 15K Turret Drag Winches**

124004201 for (1140 Only)

An 1140 can have the following winch combinations:

2 Main Winches

2 Main Winches and 2 - 15K Turret Drag Winches

2 Main Winches and 1 - 35K Belly Drag





For customers who may want to add the dual turret winches at a later date, factory provisions can be added on a new unit, contact the factory for details.



#### **Provisions - Turret Drag Winches**

Turret Drag Provisions give you the mounting plates, plumbed hydraulic lines and boom end weldment (not the boom end swivels).

1140 - 124004201 1150 - 124004189 1075S - 124004188

Requires Appropriate Controls







Turret Provisions give you everything but the Winches, Cables and Boom End Swivels.



## 1135 25K Belly Drag Winch

Requires appropriate controls





#### **Belly Drag Options**

35K – 124002628 1130-1075 Requires Appropriate Controls



50K – 124002623 1140, 1150, and 1075S Only Requires Appropriate Controls





# Dual 35K Belly Drag Winches


124002600 Requires appropriate controls-1075S Only





## **Dual H – Belly Drag Options**

Single 50K





Dual 35K





## 1140 RXP




Note new toolbox under legs-now standard (1 each side)



## **Rotator D-Ring Package**



N/A on Dual H-Beam





1075 Only



#### **Rotator Tailboard Options**

Refer to MQQ2.0 for Current Part Numbers and Pricing





#### SDU-4 - 143.5" Reach

Standard on 1135, 1140, 1150S, 1075S





#### SDU-4 Lowrider – 165.5" Reach

Optional on the 1130, 1140, 1150, 1075S - 124004191





## HHU – 135" Reach

Standard on 1075S Dual H-beam





#### HHU Lowrider – 141" Reach

Optional on 1150S, 1150R, 1075S Dual H-beam



HHU Coach Version Available



#### **H-Beam Front Outriggers**

Optional on All Rotators 3-Stage (262")– 1140, 1150, 1075S - 124004152

2-Stage (212") - 1130 - 124004151



Note holes that allow legs to be pinned fully in or out during a side pull



#### Rotator 4-Stage Rear Outriggers

Standard - 1150, 1150R, 1140, 1075S






Not available on 1130, 1130 comes with 3-Stage Version



## H-Beam End Dress Up Kit (pair)

50005805





## H-Beam Large Foot Upgrade

124004544 Dual H-Beam 124004545 Front H-Beam Only 124004604 – for Enlarged Pad







#### H-Beam Spade Attachment

124004175 (each) (H-Beam Low Outriggers)

Will not work with Enlarged Pad Option



Note Product Feature of H-Beam Low Outriggers, Standard Tieback Lug for Screw-Pin Shackle Shackle not included

## Rotator Winch Bucket Aluminum Dress Up Kit

Refer to MQQ2.0 for Part Numbers and Pricing



Includes 5 pieces



## **Narrow Battery Box**

124002763







## **Updated Standard Features**

#### **5x5 Fabricated Crossbar**

Standard on 5130 and Larger





#### **Xylan Coated Pins**



Xylan pins are used on 3212 and larger units.

Xylan coatings provide lubrication and controlled friction, wear resistance, heat resistance, nonstick and release properties and, at the same time, can also protect from corrosion.

Xylan pins do not eliminate the need for grease.



#### 2.5 Degree, 4-Stage Rear Outriggers









#### Retrofittable features for Older Units



## **Underlift Heel Protection Plate**



## SDU Tilt Cylinder Remote Lube

Retrofit Kit 124003026



